CHAPTER 21

INTEGRITY ALL ULTREX ACCESSORIES

Table of Contents

	PAGE
History	21.2
Mull Kits	21.3
Mull Kit Components	21.4
Installation Accessories	21.7
Casing Options	21.15
Flush Fin	21.18
Service Accessories	21.19

ATTENTION:

- Specification and technical data are subject to change without notice.
- Numbers listed in parentheses ( ) are metric equivalents in millimeters rounded to the nearest whole number.

PRODUCED	UNIT TYPE	FEATURES OR CHANGES	DISCONTINUED
April 2006	Accessories	Field applied mull kits and installation accessories available on original release.	Present
March 2007	Accessories	Bronze exteriors introduced.	Present
July 2007	Accessories	Reinforced J–Channel Corner Key. Went into production July 9, 2007.	Present
November 2007	Accessories	Evergreen exteriors introduced.	Present
March 2008	Accessories	Cashmere exteriors introduced March 17, 2008.	Present
March 2009	Accessories	Ebony exteriors introduced.	Present
February 2010	Accessories	Introduced the All Ultrex mull reinforcement and through jamb kits for the IFCA and IFAWN.	Present
April 2010	Accessories	Introduced 1 inch frame expander.	Present
October 2010	Accessories	Introduced interior frame filler.	Present
February 2011	Accessories	Introduced radius nailing fin, V2067.	Present
January 2012	Accessories	Introduced IFSPD CN 5–10 size.	Present
August 2012	Accessories	August 27, 2012 – Introduced Casing Options.	Present

WINDOW AND DOOR MULL KITS

When ordering mull kits specify:

1. Description
2. Call number
3. Color
4. Part number

NOTE:

ILLUSTRATION AND DESCRIPTION

ILLUSTRATION NOT TO SCALE

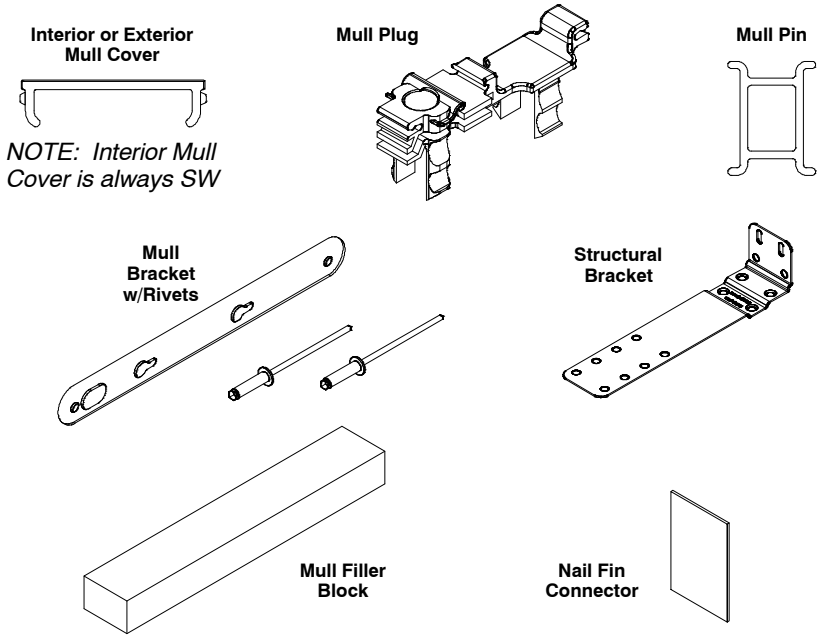

Window Mull Kits

includes:
1 – Interior mull cover
1 – Exterior mull cover
2 – Mull plug
1– Mull pin
2 – Mull bracket
4 – Structural brackets
2 – Nail fin connectors

Door Mull Kits

includes:
1 – Interior mull cover
1 – Exterior mull cover
2 – Mull plug
1– Mull pin
2 – Mull bracket
4 – Structural brackets
1– Mull filler block
2 – Nail fin connectors

Call Number	Operation	Length	Color / Part No.					
Window Mull Kits								
			SW	**PB**	**BZ**	**EG**	**CS**	**EB**
30			11851330	11851331	11851430	11840030	11841030	11842030
40			11851340	11851341	11851440	11840040	11841040	11842040
50			11851350	11851351	11851450	11840050	11841050	11842050
60			11851360	11851361	11851460	11840060	11841060	11842060
Lineal		144″ (3658)	11851398	11851399	11851498	11840099	11841099	11842099
Door Mull Kits								
			SW	**PB**	**BZ**	**EG**	**CS**	**EB**
50			11810050	11810150	11810250	11810350	11810450	11810550
510			11810510	11811510	11812510	11813510	11814510	11815510
60			11810060	11810160	11810260	11810360	11810460	11810560
90		144″ (3658)	11810090	11810190	11810290	11810390	11810490	11810590
Lineal			11810099	11810199	11810299	11810399	11810499	11810599

MULL KIT COMPONENTS

When ordering replacement mull kit components specify:

1. Description;
2. Profile number;
3. Part number;

ILLUSTRATION AND DESCRIPTION

ILLUSTRATION NOT TO SCALE



Mull Cover
V1482

Call Number	Operation	Length	Color / Part No.					
			SW	**PB**	**BZ**	**EG**	**CS**	**EB**
10		11 5/32″ (283)	20108210	20108211	20108310	20108410	20108510	20108610
16		17 5/32″ (435)	20108216	20108217	20108316	20108416	20108516	20108616
20		23 5/32″ (588)	20108220	20108221	20108320	20108420	20108520	20108620
26		29 5/32″ (740)	20108226	20108227	20108326	20108426	20108526	20108626
28		31 5/32″ (791)	20108228	20108229	20108328	20108329	20108528	20108628
30		35 5/32″ (893)	20108230	20108231	20108330	20108430	20108530	20108630
36		41 5/32″ (1045)	20108236	20108237	20108336	20108436	20108536	20108636
40		47 5/32″ (1197)	20108240	20108241	20108340	20108440	20108540	20108640
46		53 5/32″ (1350)	20108246	20108247	20108346	20108446	20108546	20108646
50		59 5/32″ (1502)	20108250	20108251	20108350	20108450	20108550	20108650
54		61 5/32″ (1553)	20108254	20108255	20108354	20108355	20108554	20108654
56		65 5/32″ (1655)	20108256	20108257	20108356	20108456	20108556	20108656
510		69 21/32″ (1769)	20101510	20102510	20103510	20104510	20105510	20106510
60		71 5/32″ (1807)	20108260	20108261	20108360	20108460	20108560	20108660
66		77 5/32″ (1959)	20108266	20108267	20108366	20108466	20108566	20108666
70		83 5/32″ (2112)	20108270	20108271	20108370	20108470	20108570	20108670
76		89 5/32″ (2264)	20108276	20108277	20108376	20108476	20108576	20108676
80		95 5/32″ (2417)	20108280	20108281	20108380	20108480	20108580	20108680
86		101 5/32″ (2569)	20108286	20108287	20108386	20108486	20108586	20108686
90		107 5/32″ (2721)	20108290	20108291	20108390	20108490	20108590	20108690
Lineal		144″ (3658)	20108298	20108299	20108398	20108498	20108598	20108698

MULL KIT COMPONENTS

ILLUSTRATION *NOT TO SCALE*	DESCRIPTION	LENGTH	PART NO.
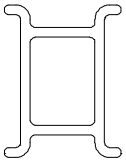	**Mull Pin**		
	A1410		
	CN10		
	CN16	11 1/2″ (292)	10101010
	CN20	17 1/2″ (444)	10101016
	CN26	23 1/2″ (597)	10101020
	CN28	29 1/2″ (749)	10101026
	CN30	30 1/2″ (775)	10101028
	CN36	35 1/2″ (902)	10101030
	CN40	41 1/2″ (1054)	10101036
	CN46	47 1/2″ (1207)	10101040
	CN50	53 1/2″ (1359)	10101046
	CN54	59 1/2″ (1511)	10101050
	CN56	62 1/2″ (1588)	10101054
	CN510	69″ (1753)	10101510
	CN60	71 1/2″ (1816)	10101060
	CN66	77 1/2″ (1969)	10101066
	CN70	83 1/2″ (2121)	10101070
	CN76	89 1/2″ (2273)	10101076
	CN80	95 1/2″ (2426)	10101080
	CN86	101 1/2″ (2578)	10101086
	CN90	107 1/2″ (2731)	10101090
	Lineal	150″ (3810)	10101099
	**Connecting Barb**		
	V803		
	Lineal	2000′	15812999

MULL KIT COMPONENTS

ILLUSTRATION *NOT TO SCALE*	DESCRIPTION	COLOR/OPER.	PART NO.
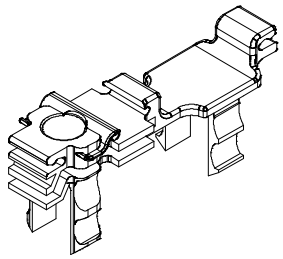	**Mull Plug**		10040703
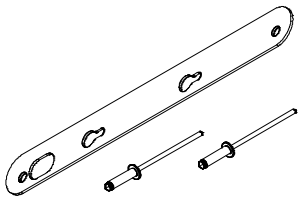	**Mull Bracket** includes fasteners: *2 – Rivets*		11860230
	**Nail Fin Connector**		10500213
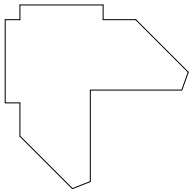	**Nailing Fin Corner Gasket**	WH	11869519

When ordering replacement INSTALLATION ACCESSORIES specify:

1. Description;
2. Profile number;
3. Part number;
4. Quantity.

ILLUSTRATION *NOT TO SCALE*	DESCRIPTION	LENGTH	PART NO.
	**4 9/16″ Jamb Extension – Windows** V1563		
	CN10	10 7/8″ (276)	17018510
	CN16	16 7/8″ (429)	17018516
	CN20	22 7/8″ (581)	17018520
	CN26	28 7/8″ (733)	17018526
	CN28	30 7/8″ (784)	17018528
	CN30	34 7/8″ (886)	17018530
	CN36	40 7/8″ (1038)	17018536
	CN40	46 7/8″ (1191)	17018540
	CN46	52 7/8″ (1343)	17018546
	CN50	58 7/8″ (1495)	17018550
	CN54	62 7/8″ (1597)	17018554
	CN56	64 7/8″ (1648)	17018556
	CN60	70 7/8″ (1800)	17018560
	CN66	76 7/8″ (1953)	17018566
	CN70	82 7/8″ (2105)	17018570
	CN76	88 7/8″ (2257)	17018576
	CN80	94 7/8″ (2410)	17018580
	CN86	100 7/8″ (2562)	17018586
	CN90	106 7/8″ (2715)	17018590
	CN96	112 7/8″ (2867)	17018596
	Lineal	144″ (3658)	17018599
	6 9/16″ Jamb Extension – Windows V1578		
	CN10	10 7/8″ (276)	17018610
	CN16	16 7/8″ (429)	17018616
	CN20	22 7/8″ (581)	17018620
	CN26	28 7/8″ (733)	17018626
	CN28	30 7/8″ (784)	17018628
	CN30	34 7/8″ (886)	17018630
	CN36	40 7/8″ (1038)	17018636
	CN40	46 7/8″ (1191)	17018640
	CN46	52 7/8″ (1343)	17018646
	CN50	58 7/8″ (1495)	17018650
	CN54	62 7/8″ (1597)	17018654
	CN56	64 7/8″ (1648)	17018656
	CN60	70 7/8″ (1800)	17018660
	CN66	76 7/8″ (1953)	17018666
	CN70	82 7/8″ (2105)	17018670
	CN76	88 7/8″ (2257)	17018676
	CN80	94 7/8″ (2410)	17018680
	CN86	100 7/8″ (2562)	17018686
	CN90	106 7/8″ (2715)	17018690
	CN96	112 7/8″ (2867)	17018696
	Lineal	144″ (3658)	17018699

ILLUSTRATION *NOT TO SCALE*	DESCRIPTION	LENGTH	PART NO.
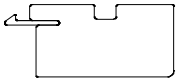	**4 9/16″ Door Jamb Extension – Jamb, Doors** V1641		
	CN6–8	78 17/32″ (1995)	17900468
	CN6–10	80 17/32″ (2046)	17904610
	CN8–0	94 17/32″ (2402)	17900480
	4 9/16″ Door Jamb Extension – Header, Doors V1641		
	CN5–0	59 1/2″ (1511)	17900450
	CN5–10	70″ (1778)	17904510
	CN6–0	71 1/2″ (1816)	17900460
	CN9–0	107 1/2″ (2731)	17900490
	4 9/16″ Door Jamb Extension – Lineal, Doors V1641		
	Lineal	144″ (3658)	17900499
	**6 9/16″ Door Jamb Extension – Jamb, Doors** V1640		
	CN6–8	78 9/16″ (1995)	17900668
	CN6–10	80 9/16″ (2046)	17906610
	CN8–0	94 9/16″ (2402)	17900680
	6 9/16″ Door Jamb Extension – Header, Doors V1640		
	CN5–0	59 1/2″ (1511)	17900650
	CN5–10	70″ (1778)	17906510
	CN6–0	71 1/2″ (1816)	17900660
	CN9–0	107 1/2″ (2731)	17900690
	6 9/16″ Door Jamb Extension – Lineal, Doors V1640		
	Lineal	144″ (3658)	17900699

ILLUSTRATION AND DESCRIPTION
ILLUSTRATION NOT TO SCALE

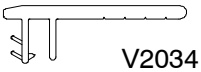

V2034 **1″ Frame Expander**

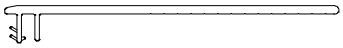

V1780 **3″ Frame Expander**

NOTE: Available per piece (EA) or by box (BX) containing a quantity of 20 pieces.

Unit of Measure	Length	Color / Part No.					
		SW	**PB**	**BZ**	**EG**	**CS**	**EB**
V2034							
EA	144″ (3658)	17001111	17002111	17003111	17004111	17005111	17006111
BX	144″ (3658)	17007111	17008111	17009111	17001011	17091111	17001211
		SW	**PB**	**BZ**	**EG**	**CS**	**EB**
V1780							
EA	144″ (3658)	17001144	17001244	17001344	17001444	17001544	17011644
BX	144″ (3658)	17001644	17001744	17001844	17001944	17002044	17002144

ILLUSTRATION *NOT TO SCALE*	DESCRIPTION	LENGTH	PART NO.
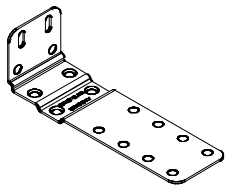	**4 9/16″ Structural Brackets** *NOTE: Used on mulled units (2 per mull end) and for masonry applications.* **QTY.** 1 50 100	 5 5/32″ (131)	 11860234 11860235 11860236
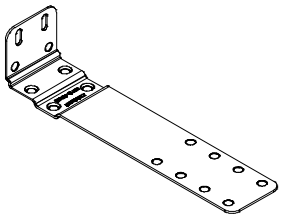	**6 9/16″ Structural Brackets** *NOTE: Used on mulled units (2 per mull end) and for masonry applications.* **QTY.** 1 50 100	 7 5/32″ (182)	 11860231 11860232 11860233
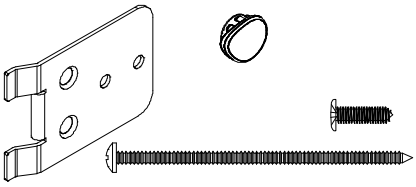	**Through Jamb Installation Kit** *NOTE: USED FOR IFSH, IFDH, IFGL, IFGLTS, IFSLP, IFSLT, IFDGP, IFRT* *includes:* *1 – Installation Bracket (11800315)* *1 – Jamb Hole Plug (10408344)* *2 – #7 x 3/4 inch Phillips PH screws* *1 – #8 x 3 inch Phillips PH screw*		11800040
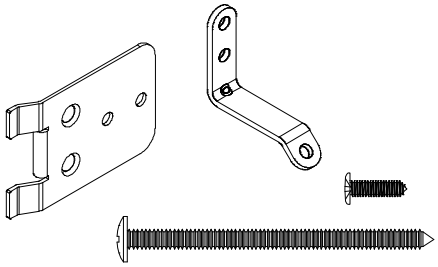	**Through Jamb Mull Reinforcement Kit** *NOTE: USED FOR ALL PRODUCT TYPES* *includes:* *1 – Mull reinforcement bracket (11820375)* *2 – Installation Brackets (11800315)* *6 – #7 x 3/4 inch PH screws* *3 – #8 x 3 inch Phillips PH screws*		11800039
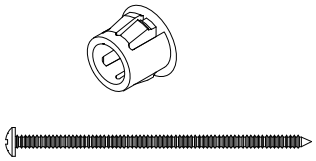	**Through Jamb Installation Kit** *NOTE: USED FOR IFAWN, IFCA, IFSWP, IFSWT* *includes:* *1 – Jamb Hole Plug (11882868)* *1 – #8 x 3 inch Phillips PH screw*		11800043
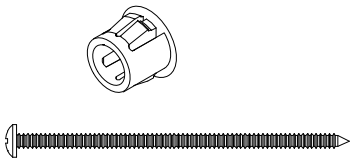	**Flush Fin Through Jamb Installation Kit** *NOTE: USED FOR IFAWN, IFCA, IFSWP and IFSWT Flush Fin Units* *includes:* *1 – Jamb Hole Plug (11882868)* *1 – #8 x 4 inch Phillips PH screw*		11800044

ILLUSTRATION *NOT TO SCALE*	DESCRIPTION	LENGTH	PART NO.
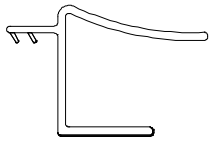	**1/2″ to 5/8″ Drywall Return – Windows** V1401		
	CN10	10 1/8″ (257)	17010512
	CN16	16 1/8″ (409)	17010518
	CN20	22 1/8″ (562)	17010524
	CN26	28 1/8″ (714)	17010530
	CN28	30 1/8″ (765)	17010533
	CN30	34 1/8″ (857)	17010536
	CN36	40 1/8″ (1019)	17010542
	CN40	46 1/8″ (1171)	17010548
	CN46	52 1/8″ (1324)	17010554
	CN50	58 1/8″ (1476)	17010560
	CN54	62 1/8″ (1578)	17010563
	CN56	64 1/8″ (1629)	17010566
	CN60	70 1/8″ (1781)	17010572
	CN66	76 1/8″ (1933)	17010578
	CN70	82 1/8″ (2086)	17010584
	CN76	88 1/8″ (2238)	17010590
	CN80	94 1/8″ (2391)	17010596
	CN86	100 1/8″ (2543)	17010500
	CN90	106 1/8″ (2695)	17010506
	CN96	112 1/8″ (2848)	17010502
	Lineal	144″ (3658)	17010599
	1/2″ to 5/8″ Drywall Return – Doors V1401		
	CN6–8	78 7/16″ (1992)	17000068
	CN6–10	80 7/16″ (2043)	17000610
	CN8–0	94 7/16″ (2399)	17000180
	CN5–0	58 1/8″ (1476)	17010560
	CN5–10	68 5/8″ (1743)	17010570
	CN6–0	70 1/8″ (1781)	17010572
	CN9–0	106 1/8″ (2695)	17010506
	Lineal	144″ (3658)	17010599

ILLUSTRATION *NOT TO SCALE*	DESCRIPTION	LENGTH	PART NO.
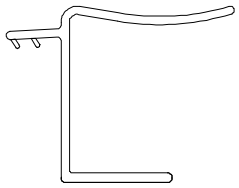	**3/4″ Receiver – Windows** V1710		
	CN10	9 7/8″ (251)	17011010
	CN16	15 7/8″ (403)	17011016
	CN20	24 7/8″ (632)	17011020
	CN26	27 7/8″ (708)	17011026
	CN28	29 7/8″ (759)	17011028
	CN30	33 7/8″ (860)	17011030
	CN36	39 7/8″ (1013)	17011036
	CN40	45 7/8″ (1165)	17011040
	CN46	51 7/8″ (1318)	17011046
	CN50	57 7/8″ (1470)	17011050
	CN54	61 7/8″ (1572)	17011054
	CN56	63 7/8″ (1622)	17011056
	CN60	69 7/8″ (1775)	17011060
	CN66	75 7/8″ (1927)	17011066
	CN70	81 7/8″ (2080)	17011070
	CN76	87 7/8″ (2232)	17011076
	CN80	93 7/8″ (2384)	17011080
	CN86	99 7/8″ (2537)	17011086
	CN90	105 7/8″ (2689)	17011090
	CN96	111 7/8″ (2842)	17011096
	Lineal	144″ (3658)	17011099
	3/4″ Receiver – Doors V1710		
	CN6–8	78 5/16″ (1989)	17011068
	CN6–10	80 5/16″ (2040)	17011610
	CN8–0	94 5/16″ (2396)	17010080
	CN5–0	57 7/8″ (1470)	17011050
	CN5–10	68 3/8″ (1737)	17011510
	CN6–0	69 7/8″ (1775)	17011060
	CN9–0	105 7/8″ (2689)	17011090
	Lineal	144″ (3658)	17011099
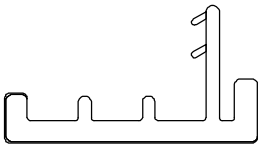	**Interior Frame Filler** V2053		
	CN20	22 5/8″ (574)	11000120
	CN30	34 5/8″ (879)	11000130
	CN36	40 5/8″ (1031)	11000136
	CN40	46 5/8″ (1183)	11000140
	CN50	58 5/8″ (1488)	11000150
	CN56	64 5/8″ (1641)	11000156
	CN60	70 5/8″ (1793)	11000160
	CN80	94 5/8″ (2403)	11000180
	Lineal	144″ (3658)	11000199

ILLUSTRATION *NOT TO SCALE*	DESCRIPTION	LENGTH	PART NO.
	Nail Fin – Windows V1428		
	CN10	11 3/16″ (284)	16215512
	CN16	17 3/16″ (437)	16215518
	CN20	23 3/16″ (589)	16215524
	CN26	29 3/16″ (741)	16215530
	CN28	31 3/16″ (792)	16215533
	CN30	35 3/16″ (894)	16215536
	CN36	41 3/16″ (1046)	16215542
	CN40	47 3/16″ (1199)	16215548
	CN46	53 3/16″ (1351)	16215554
	CN50	59 3/16″ (1503)	16215560
	CN54	63 3/16″ (1605)	16215563
	CN56	65 3/16″ (1656)	16215566
	CN60	71 3/16″ (1808)	16215572
	CN66	78 3/16″ (1986)	16215578
	CN70	83 3/16″ (2113)	16215584
	CN76	89 3/16″ (2265)	16215590
	CN80	95 3/16″ (2418)	16215596
	CN86	101 3/16″ (2570)	16215597
	CN90	107 3/16″ (2723)	16215598
	CN96	113 3/16″ (2875)	16215595
	Lineal	144″ (3658)	16215599
	Nail Fin – Doors V1428		
	CN5–0	59 3/16″ (1503)	17215550
	CN5–10	69 11/16″ (1770)	16215570
	CN6–0	71 3/16″ (1808)	17215560
	CN6–8	79 3/16″ (2011)	17215568
	CN6–10	81″ (2057)	17215610
	CN8–0	95″ (2413)	17215580
	CN9–0	107 3/16″ (2723)	17215590
	Lineal	144″ (3658)	16215599
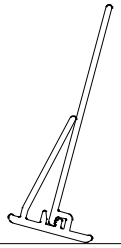	**Nail Fin – Radius** V2067	150″ (3810)	16215144

ILLUSTRATION *NOT TO SCALE*	DESCRIPTION	COLOR	PART NO.
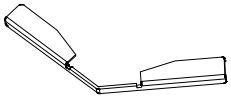	**J–Channel Corner Key, Adjustable**	Gray	11860173
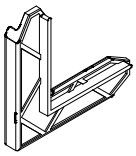	**J–Channel Corner Key**	Gray	11860173

ILLUSTRATION AND DESCRIPTION
ILLUSTRATION NOT TO SCALE

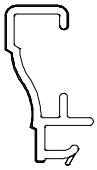

J–Channel
Head Jamb and Jamb
V1458
NOTE: Mitered corners

Call Number	Operation	Length	Color / Part No.					
			SW	PB	BZ	EG	CS	EB
10		12 3/4″ (324)	17007712	17007812	17004912	17003712	17005412	17006512
16		18 3/4″ (476)	17007718	17007818	17004918	17003718	17005418	17006518
20		24 3/4″ (629)	17007724	17007824	17004924	17003724	17005424	17006524
26		30 3/4″ (781)	17007730	17007830	17004930	17003730	17005430	17006530
28		32 3/4″ (832)	17007733	17007833	17004933	17003733	17005433	17006533
30		36 3/4″ (933)	17007736	17007836	17004936	17003736	17005436	17006536
36		42 3/4″ (1086)	17007742	17007842	17004942	17003742	17005442	17006542
40		48 3/4″ (1238)	17007748	17007848	17004948	17003748	17005448	17006548
46		54 3/4″ (1391)	17007754	17007854	17004954	17003754	17005454	17006554
50		60 3/4″ (1543)	17007760	17007860	17004960	17003760	17015460	17006560
54		64 3/4″ (1645)	17007763	17007863	17004963	17003763	17015463	17006563
56		66 3/4″ (1695)	17007766	17007866	17004966	17003766	17015466	17006566
60		72 3/4″ (2153)	17007772	17007872	17004972	17003772	17005472	17016572
66		78 3/4″ (2305)	17007778	17007878	17004978	17003778	17005478	17006578
70		84 3/4″ (2457)	17007784	17007884	17004984	17003784	17015484	17016584
76		90 3/4″ (2305)	17007790	17007890	17004990	17003790	17015490	17006590
80		96 3/4″ (2457)	17007796	17007896	17004996	17003796	17005496	17016596
86		102 3/4″ (2610)	17007702	17007802	17004902	17003702	17005402	17006502
90		108 3/4″ (2762)	17007708	17007808	17004908	17003708	17005408	17006508
96		114 3/4″ (2915)	17007714	17007814	17004914	17003714	17005414	17006514
5–0		60 3/4″ (1543)	17007760	17007860	17004960	17003760	17015460	17006560
5–10		71 1/4″ (1810)	17007770	17007870	17004970	17003770	17005470	17016570
6–0		72 3/4″ (1848)	17007772	17007872	17004972	17003772	17005472	17006572
9–0		108 3/4″ (2762)	17007708	17007808	17004908	17003708	17005408	17006508
6–8	LH	80 1/8″ (2035)	17002081	17003081	17004081	17005081	17006081	17007081
6–10	LH	82 1/8″ (2086)	17002083	17003083	17004083	17005083	17006083	17007083
68/10	LH	92 1/8″ (2340)	17002093	17003093	17004093	17005093	17006093	17007093
610/10	LH	84 1/8″ (2091)	17002095	17003095	17004095	17005095	17006095	17007095
8–0	LH	96 1/8″ (2442)	17006097	17003097	17004097	17005097	17006097	17007097
68/16	LH	98 1/8″ (2492)	17002099	17003099	17004099	17055099	17006099	17007099
610/16	LH	101 1/8″ (2543)	17002101	17003101	17004101	17055101	17006101	17007101
6–8	RH	80 1/8″ (2035)	17002080	17003080	17004080	17005080	17006080	17007080
6–10	RH	82 1/8″ (2086)	17002082	17003082	17004082	17005082	17006082	17007082
68/10	RH	92 1/8″ (2340)	17002092	17003092	17004092	17005092	17006092	17007092
610/10	RH	84 1/8″ (2091)	17002094	17003094	17004094	17005094	17006094	17007094
8–0	RH	96 1/8″ (2442)	17002096	17003096	17004096	17005096	17006096	17007096
68/16	RH	98 1/8″ (2492)	17002098	17003098	17004098	17005098	17006098	17077098
610/16	RH	101 1/8″ (2543)	17002100	17003100	17004100	17055100	17006100	17077100
Lineal		144″ (3658)	17007799	17007899	17004999	17003799	17005499	17006599

WHEN ORDERING EXTERIOR CASING CUT TO LENGTH KITS SPECIFY:

1. Product type;
2. Call number, rough opening, or frame size;
3. Exterior Color: Stone White, Pebble Gray, Bronze, Evergreen, Cashmere, or Ebony;
4. Casing configuration.

NOTE: See Integrity Architectural Detail Manual Accessories or Customer Support for individual component ordering information.

Parts in Kit	Type of Kit								
	BMC	BMC with Sill Nosing	Flat Casing	Flat Casing with Sill Nosing	Flat Casing Ranch Style	Flat Casing Ranch Style with Sill Nosing	BMC Door	Flat Casing Door	Flat Casing Ranch Style Door
	Quantity in Kit								
Corner Key	4	4	4	4	4	4	2	2	2
Reticulated Foam	2	2	2	2	2	2			
Sill Nosing Left Hand End Cap		1		1		1			
Sill Nosing Right Hand End Cap		1		1		1			
Flat Casing Left Hand End Cap			2	1	2	1		2	2
Flat Casing Right Hand End Cap			2	1	2	1		2	2
BMC Foam Plug							2		
Instruction	1	1	1	1	1	1	1	1	1
Screw Package (12)							1	1	1
Screw Package (20)	1	1	1	1	1	1			

Connecting Barb	Quantity needed per unit size					
	Width – Inches (mm)					
Height – inches (mm)	0 – 35 (0 – 889)	+35 – 59 (+889 – 1499)	+59 – 83 (+1499 – 2108)	+83 – 107 (+2108 – 2718)	+107 – 131 (+2718 – 3327)	+131 – 155 (+3327 – 3937)
0 – 35 (0 – 889)	8	10	12	14	16	18
+35 – 59 (+889 – 1499)	10	12	14	16	18	20
+59 – 83 (+1499 – 2108)	12	14	16	18	20	22
+83 – 107 (+2108 – 2718)	14	16	18	20	22	24
+107 – 131 (+2718 – 3327)	16	18	20	22	24	26
+131 – 155 (+3327 – 3937)	18	20	22	24	26	28

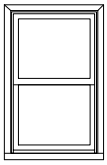

BMC Flush with Sill Nosing

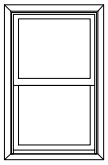

BMC Mitered Casing Four Sides

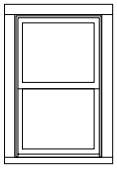

Flat Casing Flush with Sill Nosing

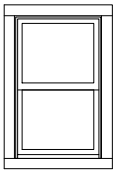

Flat Casing Flush Casing Four Sides

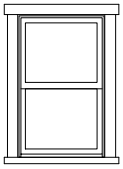

Flat Casing Ranch Style with Sill Nosing

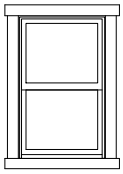

Flat Casing Ranch Style Casing Four Sides



BMC Door

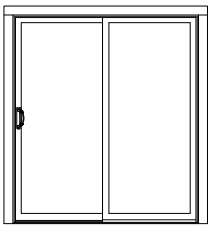

Flat Casing Door

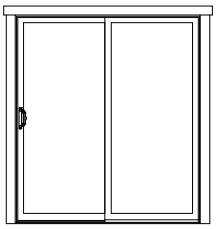

Flat Casing Ranch Style Door

CASING PARTS

ILLUSTRATIONS (not to scale)

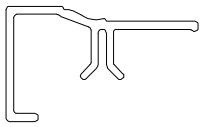

2″ Brick Mould Casing
F9105



3 1/2″ Flat Casing
F9106

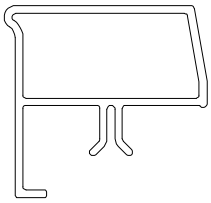

2″ Sill Nosing
F9107

2″ BRICK MOULD CASING			3 1/2″ FLAT CASING			2″ SILL NOSING		
Length	**Color**	**Part Number**	**Length**	**Color**	**Part Number**	**Length**	**Color**	**Part Number**
53″ (1346)	SW	7021053	53″ (1346)	SW	7022153	53″ (1346)	SW	7023053
	PB	7001053		PB	7002053		PB	7003053
	BZ	7051053		BZ	7052053		BZ	7053053
	EG	7061053		EG	7062053		EG	7063053
	CS	7081053		CS	7082053		CS	7083053
	EB	7091053		EB	7092053		EB	7093053
77″ (1956)	SW	7021077	77″ (1956)	SW	7022177	77″ (1956)	SW	7023077
	PB	7001077		PB	7002077		PB	7003077
	BZ	7051077		BZ	7052077		BZ	7053077
	EG	7061077		EG	7062077		EG	7063077
	CS	7081077		CS	7082077		CS	7083077
	EB	7091077		EB	7092077		EB	7093077
106″ (2692)	SW	7021106	106″ (2692)	SW	7022106	106″ (2692)	SW	7023106
	PB	7001106		PB	7002106		PB	7003106
	BZ	7051106		BZ	7052106		BZ	7053106
	EG	7061106		EG	7062106		EG	7063106
	CS	7081106		CS	7082106		CS	7083106
	EB	7091106		EB	7092106		EB	7093106
144″ (3658)	SW	7021144	144″ (3658)	SW	7022144	144″ (3658)	SW	7023144
	PB	7001144		PB	7002144		PB	7003144
	BZ	7051144		BZ	7052144		BZ	7053144
	EG	7061144		EG	7062144		EG	7063144
	CS	7081144		CS	7082144		CS	7083144
	EB	7091144		EB	7092144		EB	7093144

ILLUSTRATION (not to scale)	DESCRIPTION	COLOR	LH PART NUMBER	RH PART NUMBER
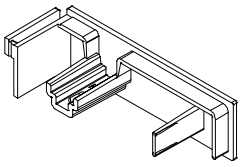	**Flat Casing End Cap**	SW	10501661	10501662
		PB	10501663	10501664
		BZ	10501665	10501666
		EG	10501667	10501668
		CS	10501669	10501670
		EB	10501671	10501672
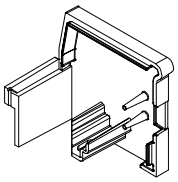	**Sill Nosing End Cap**	SW	10501601	10501602
		PB	10501603	10501604
		BZ	10501605	10501606
		EG	10501607	10501608
		CS	10501609	10501610
		EB	10501611	10501612

CASING PARTS

ILLUSTRATION (not to scale)	DESCRIPTION	COLOR	LENGTH	PART NUMBER
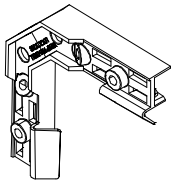	**Corner Key**	Natural		10501600
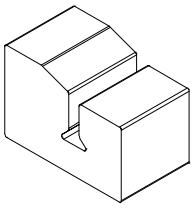	**Plug, BMC**	Natural		10500163
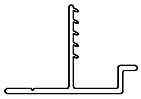	**Connection Barb** V2177		6″ (152)	16210006
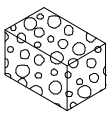	**Reticulated Foam** 5/8″ x 5/8″ (16 x 16)	Charcoal	1 1/2″ (38)	10500366
	Assembly Screw *Includes:* *#7x 3/4″ Phillips PH full thread screws (PN –11806164)*	SS		11806165 (pkg. of 12) 11806166 (pkg. of 20)

Flush Fin Field Applied Kits

#8″x1″
Phillips Flat Head

#8″x5/8″
Pierce Point, Ph TH

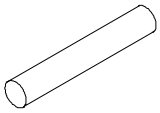

V1244
Frame Kerf Weather Strip

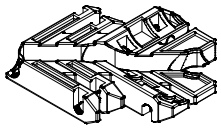

Corner Key

Description	Color / Part No.					
includes: *8 – #8″x1″ Phillips FH Screw* *1 pkg 25 – #8″x5/8″ PH TH Screw* *1 – Frame Kerf Weather Strip –50′* *4– Corner Keys* *1– Flush Fin Installation Instruction* *1– Flush Fin Field Applied Instruction*	**SW** 11880122	**PB** 11880222	**BZ** 11880322	**CS** 11880422	**EG** 11880522	**EB** 11880622

Individual Parts	Length	Metric	Quantity	Color	Part Number
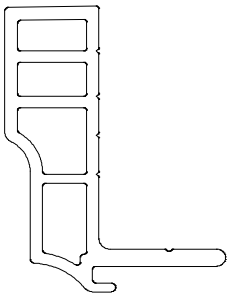 Flush Fin – V2056	53″ 77″ 106″	(1346) (1956) (2692)	1	SW	17001153 17001177 17001106
	53″ 77″ 106″	(1346) (1956) (2692)	1	PB	17002153 17002177 17002106
	53″ 77″ 106″	(1346) (1956) (2692)	1	BZ	17003153 17003177 17003106
	53″ 77″ 106″	(1346) (1956) (2692)	1	EG	17015153 17005177 17005106
	53″ 77″ 106″	(1346) (1956) (2692)	1	CS	17004153 17004177 17004106
	53″ 77″ 106″	(1346) (1956) (2692)	1	EB	17006153 17006177 17006106
	144″	(3658)	1	SW PB BZ EG CS EB	17000111 17000112 17000113 17000114 17000115 17000116
#8x1″ Phillips Flat Head Screw			1	SW PB BZ EG CS EB	11801805 11802805 11803805 11807805 11805805 11808805
#8x5/8″ Phillips Flat Head Screw			1 25	SS	11806158 11807158
Frame Kerf Weather Strip –V1244	50′	(1270)	1	BG	15910050
Corner Key			1	BK	11800589

When ordering replacement installation accessories specify:

1. Description;
2. Color;
3. Part number.

ILLUSTRATION *NOT TO SCALE*	DESCRIPTION	COLOR	PART NO.
	Touch Up Paint .6 oz. bottle	SW PB BZ EG CS EB	01530322 01530323 01530326 01530324 01530336 01530330
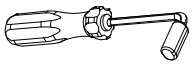	**Double Hung Balance Tube Channel Spreader**		020601
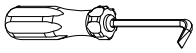	**Double Hung Balance Tube Removal Tool**		020602
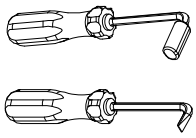	**Double Hung Balance Tube Tool Package**		020600
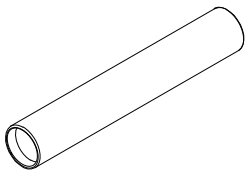	**Epoxy Putty**		11410007
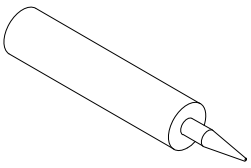	**Dow Corning® 791 Silicone** Use for reglazing IFDGP and IFRT	BG	11407142